



#### **Features**

- Mirror cabinet without light
- Mirrored interior with 3 adjustable glass shelves
- Includes adjustable makeup mirror with light
- Includes outlet
- Includes a magnet on the bridge
- Includes installation hardware for recess mounting
- Can be recessed or surface mounted (surface mounting kit required)

### Construction

- Grey aluminum body and door frame
- 3 mirror design rear of cabinet and both sides of door
- Concealed finger pull-door edge
- Three pieces DTC 155° self-closing hinges for each door
- Adjustable shelving at 2 1/3" (60 mm) increments
- Single field wire into electrical shelf Front access serviceability

### Codes / Standards Applicable

Electric Option Models are ETL certified to:


- UL 962
- CSA Standard C22.2 No. 68

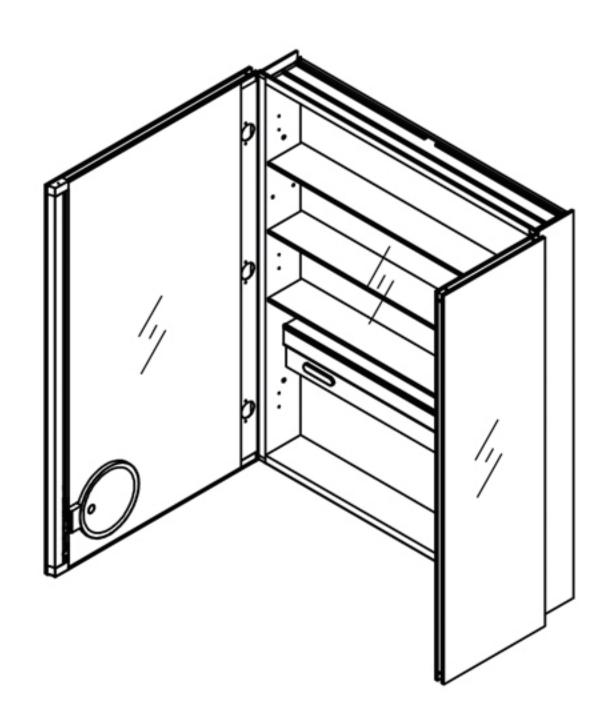
## **Dimensions**

- Height: 36" (913mm)
- Width: 36 (915 mm)
- Depth: 5" ( 127 mm )
  - 1" (25 mm) Project from wall when recessed

# **Installation Options**

- Recessed Mount Rough Opening 35-1/2" H x 35-1/2" W x 4" D
  (901mm H x 901mm W x 102mm D)
- Surface Mount Surface Mount Kit is included

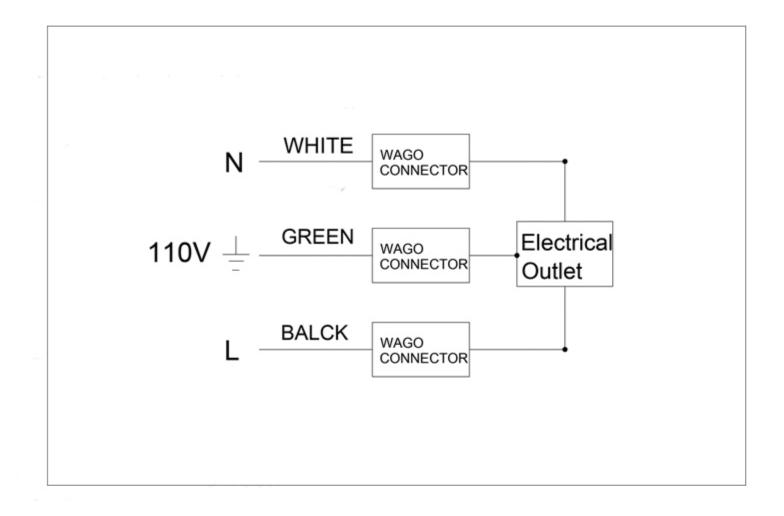




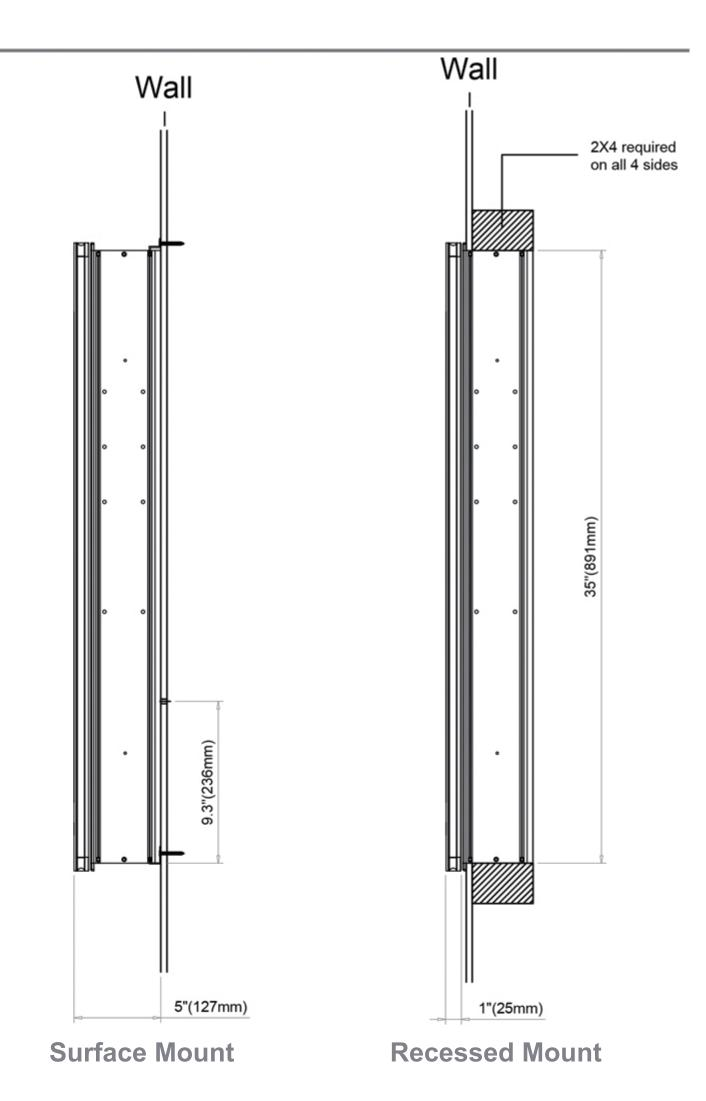
USA/Canada: 800-654-0016

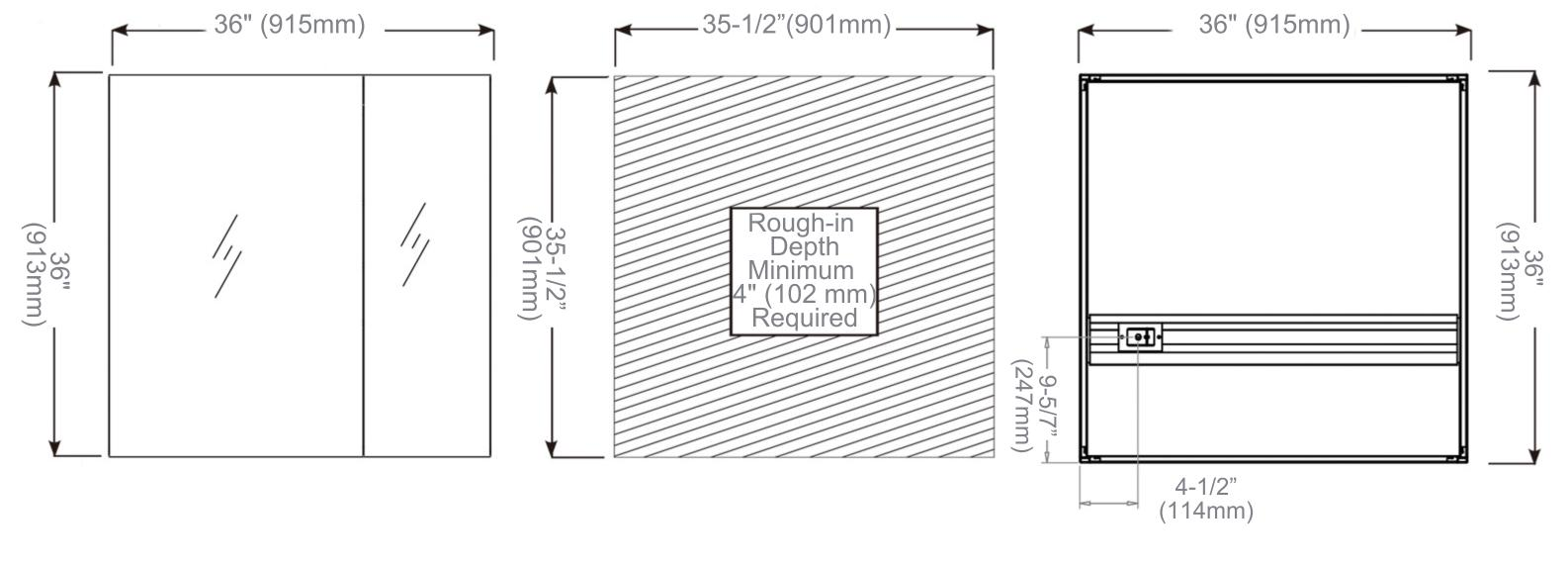
#### **Electrical System**

- INPUT: 110VAC
- OUTPUT: 110VAC
- Field wire location as shown in drawing
- 1/2" conduit (Ø 7/8" actual) electrical knockout location shown below
- Included field wire cable clamp
- Circuit Diagram



**Circuit Diagram** 





**Cabinet Dimensions** 

Rough-in Dimensions

Back of Cabinet - Wire Access Location